* there are many hazards that may affect the performance of the equipment and corresponding safety precautions that have to be

observed during equipment utilization, especially:

- trailing or looping of cable or lifelines over sharp edges,

- any defects like cutting, abrasion, corrosion,

- climatic exposure,

- pendulum falls,

- extremes of temperature,

- chemical reagents,

- electrical conductivity.

* personal protective equipment must be transported in the package (e.g.: bag made of moisture-proof textile or foil bag or cases made of steel or plastic) to protect it against damage or moisture.

the equipment can be cleaned without causing adverse effect on the materials in the manufacture of the equipment. For textile products use mild detergents for delicate fabrics, wash by hand or in a machine and rinse in water. Plastic parts can be cleaned only with water. When the equipment becomes wet, either from being in use or when due cleaning, it shall be allowed to dry naturally, and shall be kept away from direct heat. In metallic products some mechanic parts (spring, pin, hinge, etc.) can be regularly slightly lubricated to ensure better operation.

Other maintenance and cleaning procedures should be adhered to detailed instructions stated in the manual of the equipment. * personal protective equipment should be stored loosely packed, in a well-ventilated place, protected from direct light, ultraviolet degradation, damp environment, sharp edges, extreme temperatures and corrosive or aggressive substances.

IT IS THE RESPONSIBILITY OF THE USER ORGANISATION TO PROVIDE THE IDENTITY CARD AND TO FILI IN THE DETAILS REQUIRED. THE IDENTITY CARD SHOULD BE FILLED IN BEFORE THE FIRST USE BY A COMPETENT PERSON, RESPONSIBLE INTHE USER ORGANIZATION FOR PROTECTIVE EQUIPMENT. ANY INFORMATION ABOUT THE EQUIPMENT LIKE PERIODIC INSPECTIONS, REPAIRS, REASONS OF EQUIPMENT'S WITHDRAWN FROM USE SHALL BE NOTED INTO THE IDENTITY CARD BY A COMPETENT PERSON. THE IDENTITY CARD SHOULD BE STORAGED DURING A WHOLE PERIOD OF EQUIPMENT UTILIZATION.

DO NOT USE THE EQUIPMENT WITHOUT THE IDENTITY CARD. ALL RECORDS IN THE IDENTITY CARD CAN BE FILLED IN ONLY BY A COMPETENT PERSON.

IDENTITY CARD

MODEL AND TYPE OF EQUIPMENT		
REF. NUMBER		
SERIAL NUMBER	date of manue.	

USER NAME

DATE OF PURCHASE

DATE OF PUTTING

	PERIODIC EXAMINATION AND REPAIR HISTORY								
	DATE	REASON FOR ENTRY PERIODIC EXAMINATION OR REPAIR	DEFECTS NOTED, REPAIRS CARRIED OUT AND OTHER REVELANT INFORMATIONS	NAME AND SIGNATURE OF COMPETENT PERSON	PERIODIC EXAMINATION NEXT DUE DATE				
1									
2									
3									
4									

PROTEKT, 93-403 LODZ, ul. Starorudzka 9, POLAND, TEL: (48 42) 680 20 83, FAX: (48 42) 680 20 93 www.protekt.com.pl APAVE SUDEUROPE SAS 8 rue Jean-Jacques Vernazza - Z.A.C. Saumaty-Séon CS-60193 – 13322 MARSEILLE Cedex 16, France





Anchor point HL 105 is an anchorage device, conform to the EN795 standard. It is designed for connecting a PPE system against fall from a height to a fixed construction.

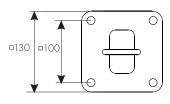
The HL 105 anchorage point is intended for installation at vertical, horizontal or inclined position. It can be fasten to a fixed structure with the aid of double screw joint or anchorages.

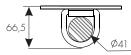
The anchor point['] HL 105 are appropriate for single person use with an energy absorber to EN 355.

CONSTRUCTION

Static strength-min.12kN Material: Steel + powder coating Number of person: 1 Holding down bolt: 13 mm

1 - plate 2 - support plate 3 - buckle





TIME OF USAGE

Anchor device can be used for 5 years . After this period device must be made a subject to detailed manufacturer's control. The control can be carried out by:

-manufacturer

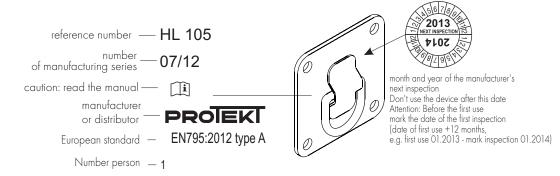
- or person recommended by manufacturer

- or company recommended by manufacturer.

During the control will be established time of usage till next fabric control

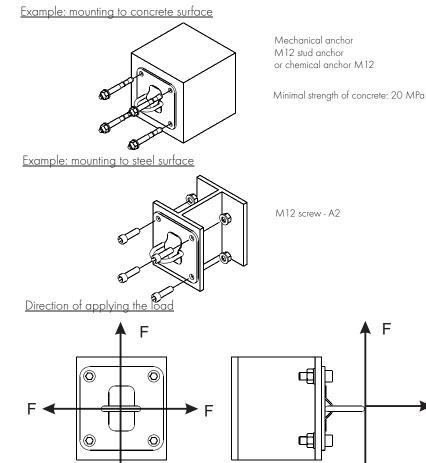
The rope must be withdrawn from use immediately and destroyed when it have been used to arrest a fall.

MARKING



According to European standard EN 365:2004 and EN 795:2012 + A1:2000 Type A a requirement to check the legibility of the product markings

ATTACHING ANCHOR DEVICE HL 105



INSTALATION

Before installing, the HL 105 anchor point should be stored in a clean, dry place, in the conditions which prevent from mechanical damage.
 The installation of the anchor point must be conducted in accordance with the principles of making mechanical and construction connections. For joining, use M12 screws for HL 105 anchors, made of at least stainless steel class A2-70. Screw length should be chosen according to the thickness of the elements combined.

F

3. Take into account the environmental conditions prevailing at the installation site, which might cause the corrosion of the anchor point and connectors.

4. Please follow the instructions concerning the installation, contained in the information annex to the EN795 standard.

5. The connection to concrete substrate must be performed using mechanical anchors with the M12 threaded shank. The concrete substrate should have a compressive strength of not less than 20MPa.

- 6. Installation examples are shown in the drawings.
- 7. Force transmitted to the structure is less than 12kN. For possible force directions see figure 3.

F

- 8. The deflection point does not exceed 5 mm.
- 9. Check clearance beneath the user!!!


Using the anchor point HL 105 in connection with fall arrest system must be compatibile with use instructions of the fall arrest systems and obligatory standards:

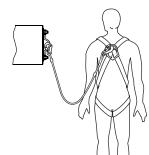
- -EN 361 for safety harness;
- -EN 353-2, EN 355, EN 360 for fall arrest equipment.

- EN 362 - for the connectors.

- EN 795 - for anchorages.

The structural anchor point should be situated above the working place and the shape of the structural anchor point should not let self-acting disconection of the device





The clearance distance H between the work level and the ground level (or other obstacle) has to be determined for the whole protection system depending on used equipment (fall arrester or lanyard). the clearance distance is the sum of distances for each device.

BASIC PRINCIPLES OF USE

- 1. Before installing the anchor point, read this manual and strictly adhere to its recommendations.
- 2. This manual must always be available for the installer or operator of the anchor point.
- 3. The anchor point can be installed only by persons with appropriate knowledge and experience in this field, in particular the knowledge of the EN795 standard, the knowledge of anchor installation in accordance with the guidelines of their manufacturers and the knowledge of this manual. The installed anchor point must be checked (approved) by a person competent in this area (e.g. an engineer or a qualified designer), who must also check the construction the building at the attachment point in terms of its strength.
- 4. The constructor of the anchor point is entirely responsible for its installation. Neither the manufacturer nor the distributor is responsible for careless or inconsistent with the recommendations assembly. Upon request, the manufacturer and/or distributor provide all necessary technical information concerning the product, its assembly technology, inspection and the product's declaration of conformity.
- The personal protective equipment used with the anchor point must be attached using a connector compliant with EN362, taking into account the
 recommendations contained in the instructions for use of this equipment.
- 6. HL 105 must only be used for the attachment of personal protective equipment against falls from a height, in accordance with EN795 type A, in such a way that the created protective system complies with EN363 standards.
- 7. In the case of the installation in materials other than those specified in this manual (e.g. in wood) the calculations checking the compliance of the strength of the attachment with EN795 must be commissioned to a qualified designer.
- 8. It is forbidden to use the anchor point with apparent defects (corrosion, cracks, deformation).
- 9. It is forbidden to use the anchor point, which was involved in arresting a fall.
- 10. It is forbidden to attach more than one person.
- 11. Using the anchor point for hoisting loads is forbiden.
- 12. Unauthorized modifications of the device are forbidden.
- 13. During the installation, the protective system must be planned in such a manner that the anchor point is located above the user.
- 14. In the protection system limiting force of fall below < 6 kN has fo be used for example retractable fall arrester or lanyard with energy absorber.

THE ESSENTIAL PRINCIPLES FOR USERS OF PERSONAL PROTECTIVE EQUIPMENT AGAINST FALLS FROM A HEIGHT

- * personal protective equipment shall only be used by a person trained and competent in its safe use.
- * personal protective equipment must not be used by a person with medical condition that could affect the safety of the equipment user in normal and emergency use.
- * a rescue plan shall be in place to deal with any emergencies that could arise during the work.
- * it is forbidden to make any alterations or additions to the equipment without the manufacturer's prior written consent.
- * any repair shall only be carried out by equipment manufacturer or his certified representative.
- * personal protective equipment shall not be used outside its limitations, or for any purpose other than that for which it is intended.
- * personal protective equipment should be a personal issue item.
- before use ensure about the compatibility of items of equipment assembled into a fall arrest system. Periodically check connecting and adjusting of the equipment components to avoid accidental loosening or disconnecting of the components.
- * it is forbidden to use combinations of items of equipment in which the safe function of any one item is affected by or interferes with the safe function of another.
- before each use of personal protective equipment it is obligatory to carry out a pre-use check of the equipment, to ensure that it is in a serviceable condition and
 operates correctly before it is used.
- * during pre-use check it is necessary to inspect all elements of the equipment in respect of any damages, excessive wear, corrosion, abrasion, cutting or incorrect acting, especially take into consideration:
 - in full body harnesses and belts buckles, adjusting elements, attaching points, webbings, seams, loops;
- in energy absorbers attaching loops, webbing, seams, casing, connectors;
- in textile lanyards or lifelines or guidelines rope, loops, thimbles, connectors, adjusting element, splices;
- in steel lanyards or lifelines or guidelines cable, wires, clips, ferrules, loops, thimbles, connectors, adjusting elements;
- in retractable fall arresters cable or webbing, retractor and brake proper acting, casing, energy absorber, connector;
- in guided type fall arresters body of the fall arrester, sliding function, locking gear acting, rivels and screws, connector, energy absorber;
- in connectors main body, rivets, gate, locking gear acting.
- after every 12 months of utilization, personal protective equipment must be withdrawn from use to carry out periodical detailed inspection. The periodic inspection must be carried out by
- a competent person for periodic inspection. The periodic inspection can be carried out also by the manufacturer or his authorized representative.
- In case of some types of the complex equipment e.g. some types of retractable fall arresters the annual inspection can be carried out only by the manufacturer or his authorized representative.
- * regular periodic inspections are the essential for equipment maintenance and the safety of the users which depends upon the continued efficiency and durability of the equipment.
- * during periodic inspection it is necessary to check the legibility of the equipment marking.
- it is essential for the safety of the user that if the product is resold outside the original country of destination the reseller shall provide instructions for use, for
 maintenance, for periodic examination and for repair in language of the country in which the product is to be used.
- personal protective equipment must be withdrawn from use immediately when any doubt arise about its condition for safe use and not used again until confirmed in writing by equipment manufacturer or his representative after carried out the detailed inspection.
- * personal protective equipment must be withdrawn from use immediately and destroyed when it have been used to arrest a fall
- * a full body harness (conformed to EN 361) is the only acceptable body holding device that can be used in a fall arrest system.
- * in full body harness use only attaching points marked with big letter "A" to attach a fall arrest system.